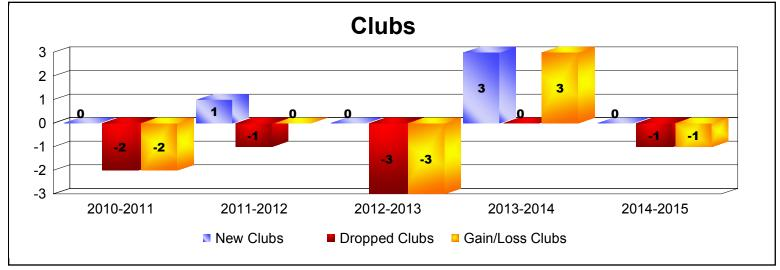
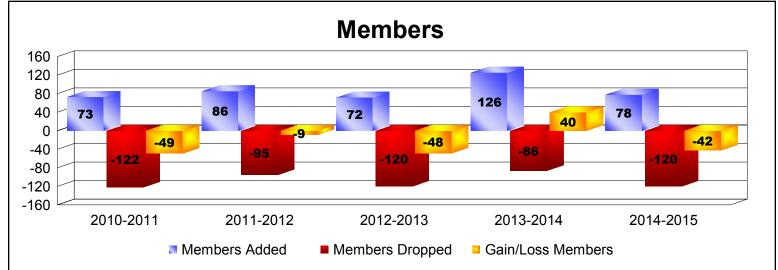
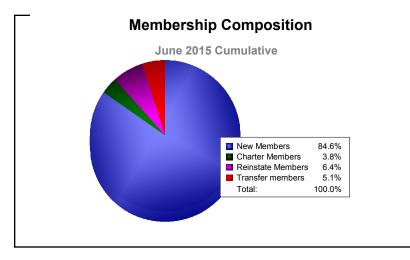
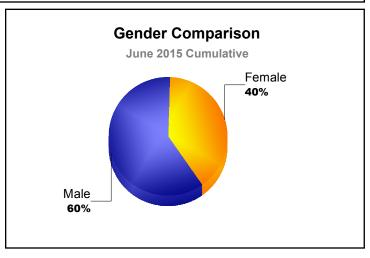
Year	New Clubs	Dropped Clubs	Gain/ Loss Clubs	New Members	Charter Members	Reinstate Members	Transfer Members	Total Member Added	Total Members Dropped	Gain/ Loss Members
2010-2011	0	-2	-2	62	0	6	5	73	-122	-49
2011-2012	1	-1	0	60	21	4	1	86	-95	-9
2012-2013	0	-3	-3	60	0	4	8	72	-120	-48
2013-2014	3	0	3	55	61	5	5	126	-86	40
2014-2015	0	-1	-1	66	3	5	4	78	-120	-42
Average	1	-1	-1	61	17	5	5	87	-109	-22









Year	New Clubs	Dropped Clubs	Gain/ Loss Clubs	New Members	Charter Members	Reinstate Members	Transfer Members	Total Member Added	Total Members Dropped	Gain/ Loss Members
2010-2011	0	0	0	1	0	0	0	1	0	1
2011-2012	0	0	0	6	0	0	0	6	-7	-1
2012-2013	0	0	0	1	0	0	0	1	-3	-2
2013-2014	0	0	0	2	0	1	0	3	-2	1
2014-2015	0	0	0	1	0	0	1	2	-4	-2
Average	0	0	0	2	0	0	0	3	-3	-1

